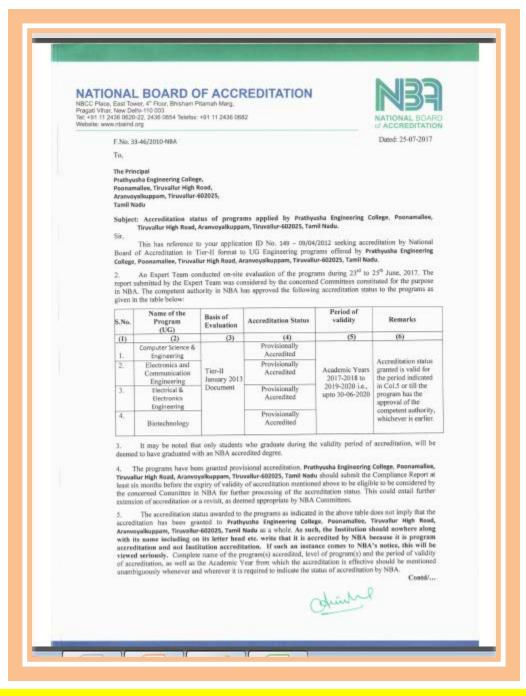




6- Governance, Leadership and Management 6.5.3. Quality assurance initiatives of the institution include:





IQAC CONTRIBUTION towards for institutionalizing the quality assurance strategies and process for year 2019-20 & 2020-21

National Institutional Ranking Framework Ministry of Human Resource Development Government of India Welcome to Data Capturing System: ENGINEERING

Submitted Institute Data for NIRF'2020'

Institute Name: Prathyusha Engineering College [IR-E-C-16485]

Sanctioned (Approved) Intake

Academic Year	2018-19	2017-18	2018-17	2015-16	2014-16	2013-14
UG [4 Years Program(s)]	540	540	600	720		-
PG [2 Year Program(s)]	72	72	-		-	-

Total Actual Student Strength (Program(s) Offered by Your Institution)

	aont onongu (r	-0(-)	,									
(All programs of all years)	No. of Male Students	No. of Female Students	Total Students	Within State (Including male & female)	Outside State (Including male & female)	Outside Country (Including male & female)	Economically Backward (Including male & female)	Socially Challenged (SC+ST+OBC Including male & female)	No. of students receiving full tuition fee relimbursement from the State and Central Government	No. of students receiving full tuition fee reimbursement from institution Funds	No. of students receiving full tuition fee reimbursement from the Private Bodies	No. of students who are not receiving full tuition fee reimbursement
UG [4 Years Program(s)]	965	509	1474	888	586	0	950	524	106	345	85	938
PG [2 Year Program(s)]	19	25	44	43	1	0	38	5	2	5	4	32

Placement & Higher Studies

UG [4 Years Program(s)]: Placement & higher studies for previous 3 years

Academic Year	No. of first year students intake in the year	No. of first year students admitted in the year	Academic Year	No. of students admitted through Lateral entry	Academic Year	No. of students graduating in minimum stipulated time	No. of students placed	Median salary of placed graduates(Amount in Rs.)	No. of students selected for Higher Studies
2013-14	900	737	2014-15	23	2016-17	618	570	527500(One Lakhs ninty Six Thousand Seven Hundreden ninty)	34
2014-15	900	670	2015-16	16	2017-18	561	504	556500(One Lakhs Eighty Thousand)	18
2015-16	720	488	2016-17	12	2018-19	465	452	587500(Three Lakhs Twenty Five Thousand)	11

PG [2 Years Program(s)]: Placement & higher studies for previous 3 years

Academic Year	No. of first year students intake in the year	No. of first year students admitted in the year	Aoademio Year	No. of students graduating in minimum stipulated time	No. of students placed	Median salary of placed graduates(Amount in Rs.)	No. of students selected for Higher Studies
2015-16	90	19	2016-17	17	17	425000(Four lakhs twenty five thousand)	0

NIRF Ranking participation 2020



IQAC CONTRIBUTION towards for institutionalizing the quality assurance strategies and process for year 2019-20 & 2020-21

National Institutional Ranking Framework Ministry of Education

Government of India
Welcome to Data Capturing System: ENGINEERING

Submitted Institute Data for NIRF'2021'

Institute Name: Prathyusha Engineering College [IR-E-C-16485]

Sanctioned (Approved) Intake

Academic Year	2019-20	2018-19	2017-18	2018-17	2016-18	2014-16
UG [4 Years Program(s)]	540	540	540	600		
PG [2 Year Program(s)]	90	72				

Total Actual Student Strength (Program(s) Offered by Your Institution)

(All programs of all years)	No. of Male Students	No. of Female Students	Total Students	Within State (Including male & female)	Outside State (Including male & female)	Outside Country (Including male & female)	Economically Backward (Including male & female)	Socially Challenged (SC+ST+OBC Including male & female)	No. of students receiving full tuition fee reimbursement from the State and Central Government	No. of students receiving full tuition fee reimbursement from institution Funds	No. of students receiving full tuition fee reimbursement from the Private Bodies	No. of students who are not receiving full tuition fee reimbursement
UG [4 Years Program(s)]	965	509	1474	888	586	0	452	0	56	345	0	51
PG [2 Year Program(s)]	19	25	44	43	1	0	42	0	2	5	4	31

Placement & Higher Studies

UG [4 Years Program(s)]: Placement & higher studies for previous 3 years

	Academic Year	No. of first year students intake in the year	No. of first year students admitted in the year	Academic Year	No. of students admitted through Lateral entry	Academic Year	No. of students graduating in minimum stipulated time	No. of students placed	Median salary of placed graduates(Amount in Rs.)	No. of students selected for Higher Studies
2	014-15	900	649	2015-16	16	2017-18	557	485	330000(Three Three Zero Zero Zero Zero)	44
2	015-16	720	478	2016-17	3	2018-19	414	325	336000(Three Three Six Zero Zero Zero)	57
2	016-17	600	359	2017-18	4	2019-20	225	177	341500(Three Four One Five Zero Zero)	37

PG [2 Years Program(s)]: Placement & higher studies for previous 3 years

Academic Year	No. of first year students intake in the year	No. of first year students admitted in the year	Aoademio Year	No. of students graduating in minimum stipulated time	No. of students placed	Median calary of placed graduatec(Amount in Rc.)	No. of students selected for Higher Studies
2016-17	72	17	2017-18	16	16	296000(Two Nine Six Zero Zero Zero)	0
2017-18	72	13	2018-19	8	8	310000(Three One Zero Zero Zero Zero)	0

NIRF Ranking participation 2021



IQAC CONTRIBUTION towards for institutionalizing the quality assurance strategies and process for year 2019-20 & 2020-21



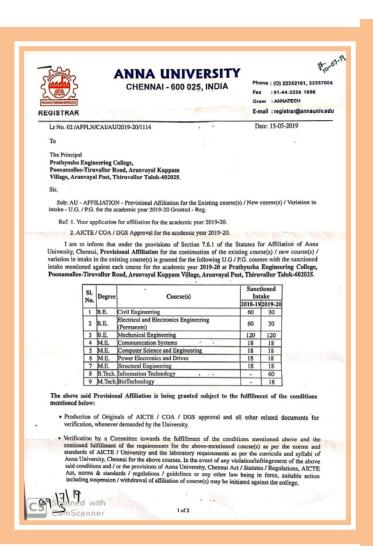
ARIIA Ranking - Top 25 Colleges

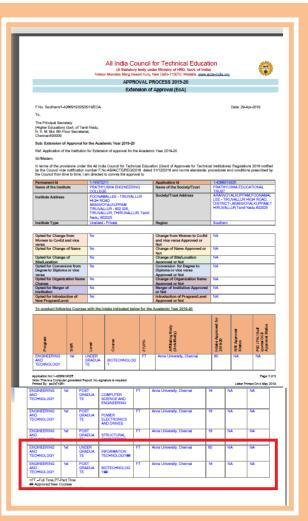
#5 BEST ENGINEERING COLLEGE in TAMILNADU



6.5.3. Quality assurance initiatives of the institution include:

IQAC CONTRIBUTION towards for institutionalizing the quality assurance strategies and process for year 2019-20 & 2020-21





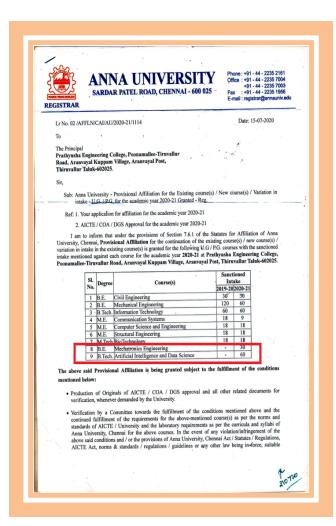
Introduction of New courses [Information Technology – UG & BioTechnology - PG

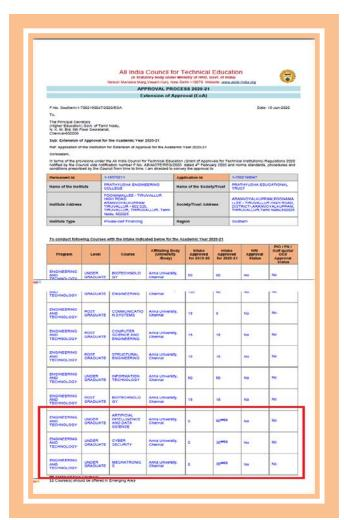
#5 BEST ENGINEERING COLLEGE in TAMILNADU



6.5.3. Quality assurance initiatives of the institution include:

IQAC CONTRIBUTION towards for institutionalizing the quality assurance strategies and process for year 2019-20 & 2020-21







<u>6- Governance, Leadership and Management</u> 6.5.3. Quality assurance initiatives of the institution include:

IQAC CONTRIBUTION towards for institutionalizing the quality assurance strategies and process for year 2019-20 & 2020-21



SMART INDIA HACKTHON – Winner



IQAC CONTRIBUTION towards for institutionalizing the quality assurance strategies and process for year 2019-20 & 2020-21

Name	Students appeared	Students passed	Pass Percentage
PSG Institute of Technology and Applied Research	1,30	1,135	86.71
Velammal Institute of Technology	1,783	1,515	84.97
Sri Siva Subramaniya Nadar College of Engineering	3,650	3,094	84.77
Velammal Engineering College	3,848	3,207	83,34
Prathyusha Engineering College	1,864	1,544	82.83
Worst perf	orming colleges		
Lord Ayyappa Institute of Engineering and Technology	3	0	0
Pallava Raja College of Engineering	15	0	0
Elizabeth College of Engineering and Technology	73	0	0
KKC College of Engineering	184	1	0.54
Dr Nagarathinam's College of Engineering	477	4	0.84

#5 BEST ENGINEERING COLLEGE in TAMILNADU



AL	L INDIA SURVEY ON HIGHER EDUCATION
	DATA CAPTURE FORMAT - II COLLEGES / INSTITUTIONS AFFILIATED/ RECOGNISED BY THE UNIVERSITY
	YEAR: 2018 - 2019
	As on 30th September 2018
	As an and adhesines to in
	Ministry of Human Resource Development Department of Higher Education New Delhi
	THE STATE OF THE S
	BLOCK 2A: BASIC INFORMATION III
1. "Name of the Cullege / Institution.	BLOCK 2A: BASIC INFORMATION Foolbyscha Engineering College Update Pre-Sted Date
1. "Name of the College / Institution. 2. AlSHE Code	
	Posityvaha Engineering College Update Pre-Med Data
2. AISHE Code	Frailityseha Englissering College Update Pre-Med Date C-05405
AlSHE Code O' Postal Address Line 1	Frailityselve Engineering College C-16465 Poorsersite-Thinvaller High Road,
AISHE Code Gy Postal Address Line 1 Gi) Postal Address Line 2	Proflysche Engineering College C-66465 Foorsenate-Thinwaller High Road, Answoyalkappam,
AdSHE Code (0" Postal Address Line 1 (0) Postal Address Line 2 (0) Oily:	Proflysche Engineering College C-66465 Poorsenate-Thinwaller High Road, Answoystkappan, Thinwaller
2. AdSHE Code 3. (0" Postal Address Line 1 (8) Postal Address Line 2 (8) City: (4) "State:	Proflysche Engineering College C-66465 Poorsenate-Thinwaller High Road, Answoystkappare, Thinwaller Tamil Hadu
2. AdSHE Code 3. (0" Postal Address Line 1 (8) Postal Address Line 2 (8) City: (h) "State: (h) "Distot: (h) "Distot:	Proflysche Engineering College C-16465 Poorsanale-Thirtrealer High Road, Assert system College Terril Hadu Thirtrealer
2. AdSHE Code 3. (0" Postal Address Line 1 (8) Postal Address Line 2 (8) City: (9) "State: (9) "District: (6) "Pin Code:	Proflyscha Engineering College C-98465 Pacramatie-Thinyatter High Road, Assert systempare, Thinyatter Tamil Hedu Thinyatter 6 0 2 0 2 5
2. AISNE Code 3. (I)* Postal Address Line 1 (II)* Postal Address Line 2 (III)* City: (IV)* "State: (IV)* "District: (IV)* "Pin Code: (IVI)* Web ster:	Positywsha Engineering College C-08405 Poorsanale-Thinwaller High Road, Annoxyaluspam, Thereil Nadu Thinwaller 6 0 2 0 2 5 sews graffyesha.edu.in
2. ASPIE Code 3. (I)* Postal Address Line 1 (II)* Postal Address Line 2 (II)* City: (IV)** State: (IV)** District: (IV)** Pin Code: (IVI)** Web site: (IVI)** Total Area [in scret):	Positywska Engineering College C-68485 Poorsenale-Thiovalor High Road. Annoxyaluspam. Thoralar Tamil Hedu Thiovalor 6 0 2 0 2 5 www.praftywska.edu.in
2. ASPIE Code 3. (I)* Postal Address Line 1 (II) Postal Address Line 2 (II) City: (II)* "State: (II)* "District: (III)* "Pin Code: (III)* Web site: (III)* Total Area (in sore): (III)* Total Constructed area (in eq. m):	Positywska Engineering College C-68485 Poorsenale-Thiovalor High Road. Annoxyaluspam. Thoralar Tamil Hedu Thiovalor 6 0 2 0 2 5 www.praftywska.edu.in
2. ASPIE Code 3. (I)* Postal Address Line 1 (II) Postal Address Line 2 (II) City: (II)* State: (II)* District: (III)* Distric	Positywska Engineering College C-66465 Poorsansile-Thiovaliar High Road. Anno systiliupass. Thiosaliar Tamil Hadu Thiovaliar 6 0 2 0 2 5 www.pratitywska.edu.in 56.30 20,246
2. ASME Code 3. (I)* Postal Address Line 1 (II) Postal Address Line 2 (III) City: (IV)* State: (IV)* State: (IV)* Total Code: (IV)* Web stat: (IV)* Total Area (In sore): (IV)* Total Constructed area (In sq. rs): 4. Year of Establishment Declings Contact Details A. (I)* Water of Principal: Dr. FAMCS	Positywska Engineering College C-66465 Poorsansile-Thiovaliar High Road. Anno systiliupass. Thiosaliar Tamil Hadu Thiovaliar 6 0 2 0 2 5 www.pratitywska.edu.in 56.30 20,246
2. ASNE Code 3. (If Postal Address Line 1 (II) Postal Address Line 2 (III) City (IV) **Tatale: (IV) **Tatale: (IV) **Pin Code: (IV) Web site: (IVI) **Total Area (in sore): (IV) **Total Constructed area (in eq m): 4. Year of Establishment 5. Cellege Contact Details A. (I) **Name of Principal: Dr. FAMICS	Posthywsha Engineering College C-16465 Poursansile-Thiovaliar High Road, Annewsystinopaers, Thiovaliar Tamil Nada Thiovaliar 6 0 2 0 2 5 News graffyssha.edu.in 50.30 20,346
2. Addition Code 3. (0" Postal Address Line 1 (0) Postal Address Line 2 (0) Postal Address Line 2 (0) "Statis: (0) "Statis: (0) "Distric: (0) "Pin Code: (0) White Stat: (0) "Total Area (in sone): (0) Total Area (in sone): (0) Total Constructed area (in sq. m): 4. Year of Establishment 2004 5. Cellage Contact Details A. (0) "Wanne of Principal: (0) "Contact No: (0) 5 0 3	Posthywsha Engineering College C-16465 Poursansile-Thiovalier High Road, Annewsystinopaer, Thiovalier Tamil Nada Thiovalier 6 0 2 0 2 5 Newsystinysha.edulin 50.30 20,346



